

KEY FEATURES

- High performance, even heat 28mj cooktop burners for peak productivity.
- Constant pilot flame as standard, maximises operating and energy efficiency.
- Heavy duty removable, easy clean cast iron trivets.
- Stainless steel fascia and sides, spill zone and drip trays for ease of cleaning.
- Flexible modular cooktop design enables many combinations of Burners, Griddle and BBQ.
- Static, fan forced or convection oven options in gastronorm compatible sizes: 490 & 690mm wide.
- Ovens are fully insulated vitreous enamel for even heat and easy cleaning.
- Heavy duty welded steel body for rigidity and durability.

MODELS

PF-8-2/20

+ oven & griddle options

PF-10-2/28

+ oven & griddle options

PF-6-24GSA-2/28

+ oven & griddle / toaster options

* Larger Ranges available to order.





with glass door option

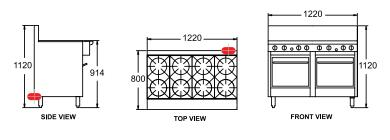


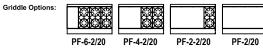
1800 013 123

goldsteineswood.com.au

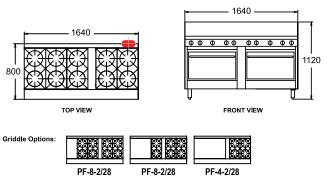


PF-8-2/20

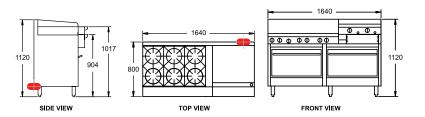




PF-10-2/28



PF-6-24GSA-2/28 (Griddle + Salamander / Toaster)



Other options: • All ovens available in fan forced or fan convection format. • All ovens available in electric with gas cooktop.

- Flame Failure on open burners.
- Glass doors to oven.
- Castors.
- Drop-on griddle.
- Drop-on chargrill

MODEL: PF-8-2/20 Specifications:	
Dimensions (WxDxH):	1220 x 800 x 1120 mm
Working Height:	914 mm
Oven Size (WxDxH):	505 x 560 x 355 mm x 2
Weight:	258 kg
Packed:	1.1 m ³
Gas Connection:	
Rating:	268 Mj
Size:	19 mm

MODEL: PF-10-2/28 Specifications:	
Dimensions (WxDxH):	1640 x 800 x 1120 mm
Working Height:	914 mm
Oven Size (WxDxH):	711 x 560 x 355 mm x 2
Weight:	440 kg
Packed:	1.5 m ³
Gas Connection:	
Rating:	328 Mj
Size:	19 mm

MODEL: PF-6-24GSA-2/28 Specifications:	
Dimensions (WxDxH):	1640 x 800 x 1120 mm
Working Height:	904 / 1017 mm
Oven Size (WxDxH):	711 x 560 x 355 mm x 2
Weight:	410 kg
Packed:	1.5 m ³
Gas Connection:	
Rating:	275 Mj
Size:	19 mm

serving those who serve the best for



Goldstein Eswood continually works on improving our products, so dimensions may change without notice. For any construction critical dimensions please check with us.

GOLDSTEIN ESWOOD 211 - 217 Woodpark Rd SMITHFIELD NSW 2164 T: 1800 013 123 F: 02 96045420 E: sales@goldsteineswood.com.au

goldsteineswood.com.au



QEC2900 2 NOVEMBER 200

Quality

Head Office